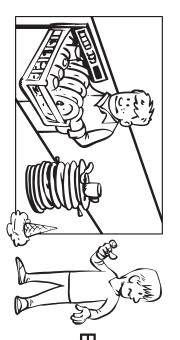


INSTRUCTIONS


- 1. Start by tying the end of the yarn securely to the Hula Hoop®.
- 2. Stretch the yarn across the Hula Hoop® to the opposite side and wrap it around the Hula Hoop®.
- 3. Wrap the yarn around the rim of that part of the Hula Hoop® several times.
- 4. Continue stretching the yarn across in different directions, creating a crisscross "web" pattern.
- 5. Once the web of yarn is complete, tie off the yarn securely to the Hula Hoop® and trim any excess.






for the good of others.

Philippians 2:4 (NIrV)





Each of you should also look out Each of you should also look out None of you should look out just for your own good. for the good of others. Philippians 2:4 (NIrV)

뭐

ဂ္ဂ


δ

E

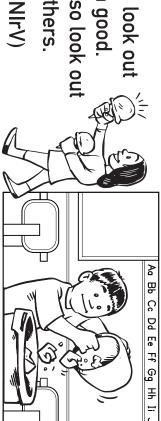
Ŧ

g

풎



just for your own good.



Each of you should also look out None of you should look out just for your own good. for the good of others. Philippians 2:4 (NIrV)

